# DRUGS USED IN HYPOTHYROIDISM

## Learning objectives

By the end of this lecture, students should be able to:

- Describe different classes of drugs used in hypothyroidism and their mechanism of action
- Understand their pharmacological effects, clinical uses and adverse effects.
- Recognize treatment of special cases of hypothyroidism such as myxedema coma

## **Hypothyroidism**

- Thyroid gland does not produce enough hormones
- May be congenital, primary or secondary
- Congenital: in children, hypothyroidism leads to delay in growth (dwarfism), and intellectual development (cretinism)
- People who are most at risk include those over age 50 & mainly in females
- Prevalence is 14/1000 females and 1/1000 males
- Diagnosed by low plasma levels of T3 & T4

#### **Primary hypothyroidism**

#### Inadequate function of the gland itself - causes

- lodine deficiency is the most common cause of primary hypothyroidism and endemic goiter worldwide
- Autoimmune: Hashimoto's thyroiditis
- Radioactive iodine treatment of hyperthyroidism
- Post thyroidectomy
- Anti-thyroid drugs (CMZ, PTU)
- Other drugs (lithium, amiodarone)
- Sub-acute thyroiditis
- Thyroid carcinoma

## Secondary hypothyroidism-causes

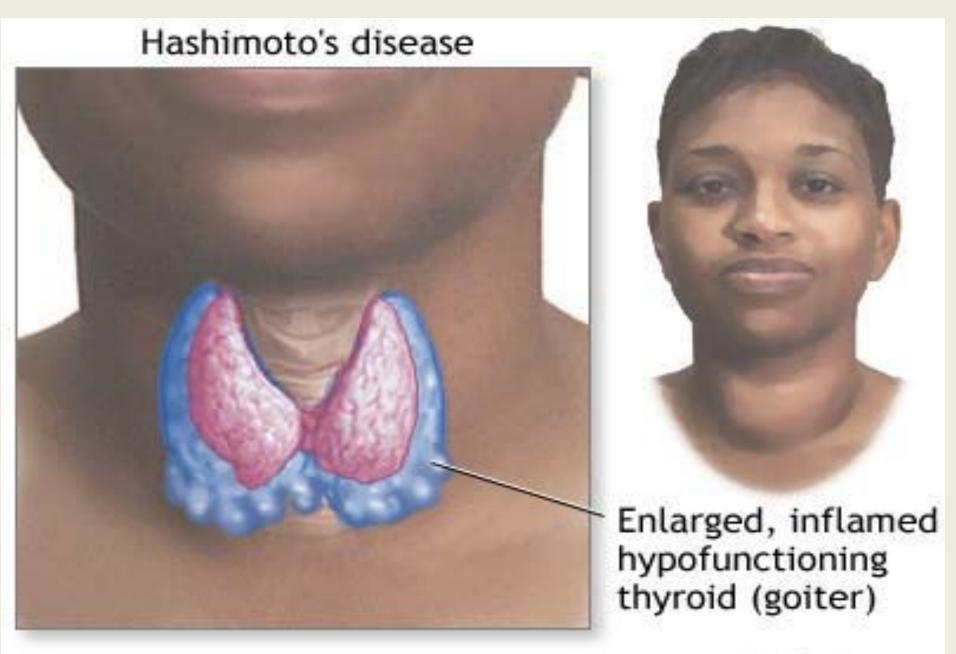
- Hypothalamic disease
- Pituitary disease

## **Early Manifestations of Hypothyroidism**

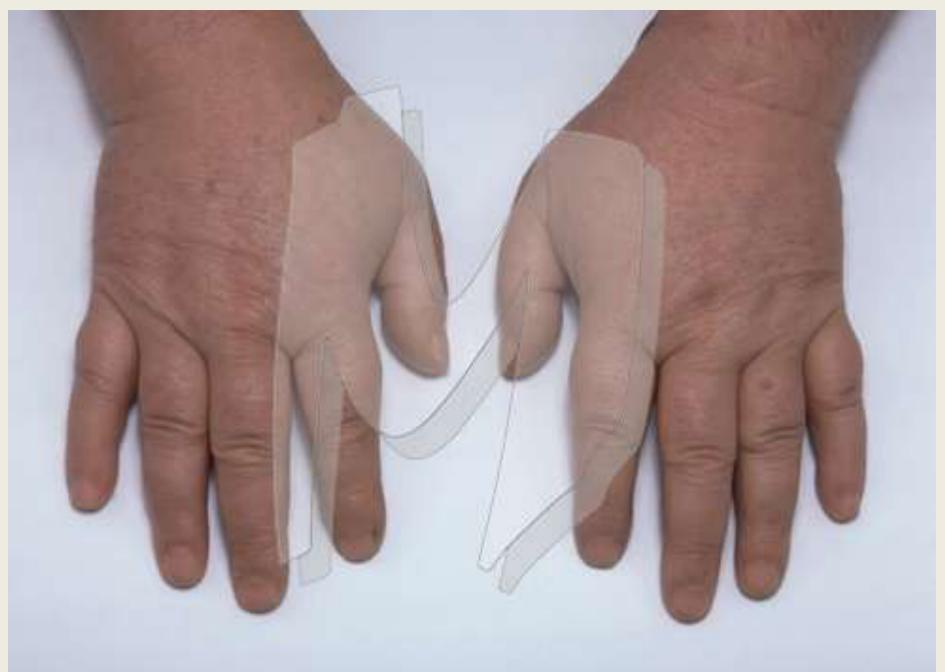
- Fatigue and lack of energy
- Cold intolerance
- Constipation
- Weakness
- Muscle or joint pain
- Paleness
- Thin, brittle hair and fingernails

## Late Manifestations of Hypothyroidism

- Decreased sense of taste and smell
- Dry flaky skin
- Hoarseness
- Menstrual disorders
- Puffy face, hands, and feet
- Thinning of eyebrows









#### **Treatment of Hypothyroidism**

- Replacement therapy with synthetic thyroid hormone preparations :
- LEVOTHYROXINE (T<sub>4</sub>)
- LIOTHYRONINE (T<sub>3</sub>)
- LIOTRIX

- LEVOTHYROXINE: (T₄)
- A synthetic form of the thyroxine (T<sub>4</sub>), is the drug of choice for replacement therapy
- Stable and has a long half life (7 days)
- Administered once daily.
- Restore normal thyroid levels within 2-3 weeks
- Absorption is increased when hormone is given on empty stomach

- LEVOTHYROXINE: (T₄)
- Oral preparations available from 0.025 to 0.3 mg tablets
- Parenteral preparation 200-500µg
- In old patients and in patients with cardiac problems, treatment is started with reduced dosage.
- Levothyroxine is given in a dose of 12.5 25 µg/day for two weeks and then increased every two weeks.

## Clinical uses

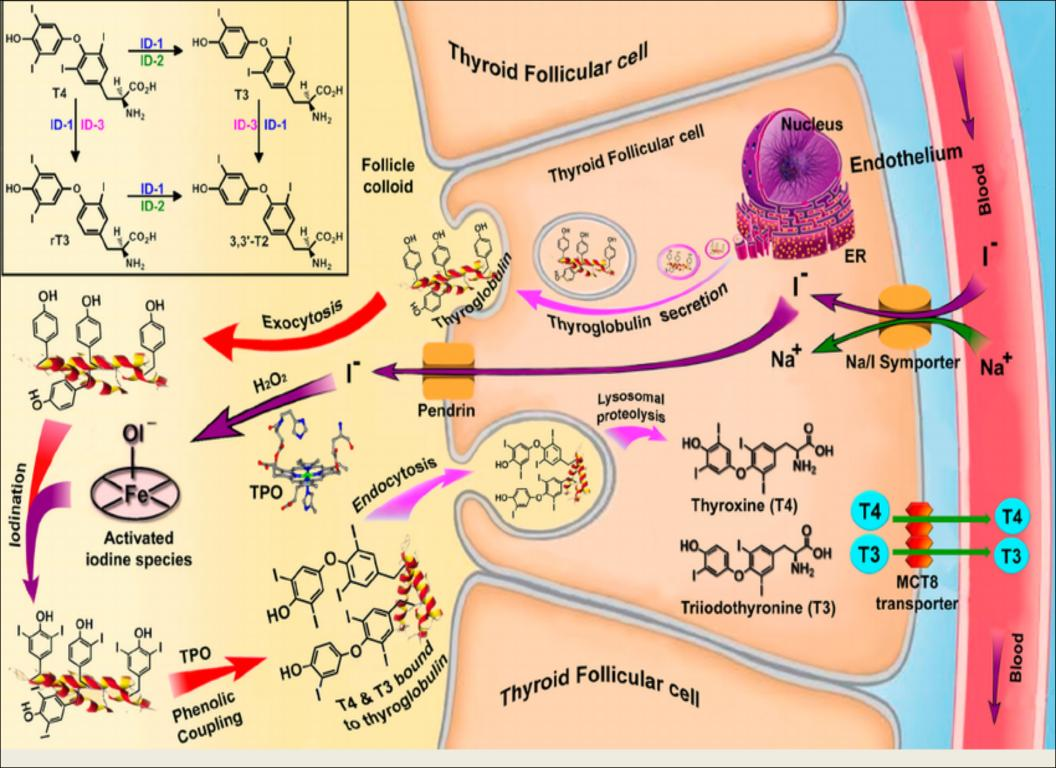
Hypothyroidism, regardless of etiology

#### including:

- Congenital
- Hashimoto thyroiditis
- Pregnancy

## Metabolism of thyroid hormones

- Major pathway of thyroid hormone metabolism is through sequential deiodination
- 80% of circulating T<sub>3</sub> is derived from peripheral T<sub>4</sub> by monodeiodination
- The liver is the major site of degradation for both T<sub>4</sub> and T<sub>3</sub>
- 80% of the daily dose of T<sub>4</sub> is deiodinated to yield equal amounts of T<sub>3</sub> and rT<sub>3</sub> (reverse T<sub>3</sub>, which is inactive)



## **ADVERSE EFFECTS OF OVER DOSE**

#### • CHILDREN:

- Restlessness, insomnia
- Accelerated bone maturation

#### ADULTS:

- Cardiac arrhythmias (Tachycardia, atrial fibrillation)
- Tremor, restlessness, headache
- Heat intolerance
- Muscle pain
- Change in appetite, weight loss

#### • LIOTHYRONINE (T<sub>3</sub>):

- More potent (3-4 times) and rapid onset of action than levothyroxine
- Has a short half life not recommended for routine replacement therapy (requires multiple daily doses)
- Should be avoided in cardiac patients
- Oral preparation available are 5-50µg tablets
- Parenteral use 10µg/ml

## **Pharmacokinetic of Thyroid Hormones**

Hormone	Biologic Potency	t <sub>1/2</sub> (days)	Protein Binding (%)
Levothyroxine (T <sub>4</sub> )	1	6-7	99.96
Liothyronine (T <sub>3</sub> )	4	≤ 2	99.5

#### LIOTRIX :

- Combination of synthetic T4 & T3 in a ratio 4:1 that attempt to mimic the natural hormonal secretion
- The major limitations to this product are high cost and lack of therapeutic rationale because 35% of T4 is peripherally converted to T3

#### **MYXEDEMA COMA**

- Life –threatening hypothyroidism
- The treatment of choice is loading dose of levothyroxine intravenously 300-400µg initially followed by 50µg daily.
- I.V. liothyronine for rapid response but it may provoke cardiotoxicity
- I.V. hydrocortisone may be used in case of adrenal and pituitary insufficiency.

#### HYPOTHROIDSM AND PREGNANCY

 In pregnant hypothyroid patient 20-30 % increase in thyroxine is required because of :

 Elevated maternal thyroxine binding globulin (TBG) induced by estrogen

 Early development of fetal brain which depends on maternal thyroxine

# Good luck